

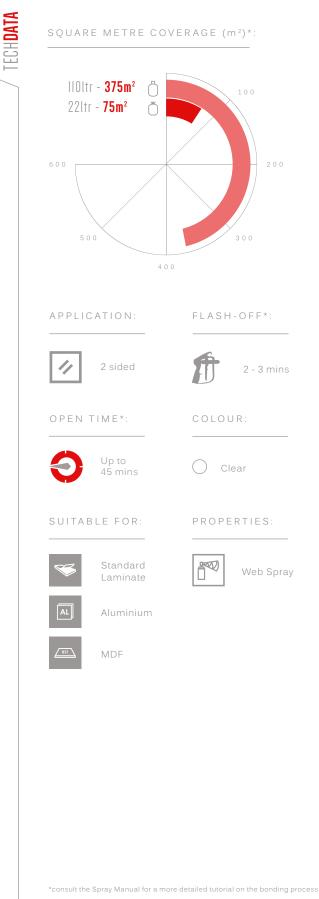
L46

DCM FREE PREMIUM SPRAY CONTACT ADHESIVE

TensorGrip[®] L46 is a Premium Non-Chlorinated contact spray adhesive suitable for a variety of Joinery & Industrial applications including laminating, edgings, sheet metal bonding and many other materials. TensorGrip[®] L46 is most suited to wood-based sheet material substrates such as MDF, Ply, MFC etc... Not recommended for use on natural timber. TensorGrip[®] L46 achieves very high strength and high temperature resistant bonds.

ADVANTAGES

- High solids.
- Versatile product for multiple applications.
- High strength bond.
- High temperature resistance.



*depending on ambient temperature.



TENSOR A BRAND OF QUIN GLOBAL UK LTD. Unit 1 Ruthvenfiled Avenue, Inveralmond Industrial Estate. Perth, PH1 3WB | +44(0)1738 494 919 sales.uk@quinglobal.com | www.quinglobal.com







CHEMICAL TECHNICAL DATA

Viscosity	900 - 1100Cps
Total Solids	32%
Colour	Clear
System Flammability	Flammable adhesive in a flammable propellant
Shear	1131N
Peel	49N
Shear adhesion failure temp (SAFT) 100grams	107°C
Heat resistance (25mm/100grams)	115°C
Flash-Off	2 - 3 minutes depending on temperature and humidity
Open time	Up to 45 mins
Shelf Life	18 months from date of manufacture

CANISTER STORAGE/CHANGE OVER

Turn valve on canister into the off position, spray out remaining adhesive left in the hose, disconnect the spray hose and gun from the canister. Reconnect the spray hose to a canister of cleaning solvent (sold separately) and spray out until liquid is clear which indicates that the hose and gun is clean. If you choose to leave the hose and spray gun on the canister, leave the valve on the canister open. Do not disconnect the hose/gun from the canister. Close and lock the spray gun.

HANDLING & STORAGE

- Consult Safety Data Sheet prior to use.
- DO NOT store at temperatures over 50°C.
- Avoid exposure to direct sunlight.
- DO NOT store directly on concrete floor.
- For optimum performance, store at 18°C during use, but must always be above 10°C.
- When connected, keep valve open and hose pressurised at all times.
- DO NOT close valve until ready to connect to new cylinder.
- Release pressure in hose before disconnection.
- Always test product to determine suitability for your particular application prior to use in production.

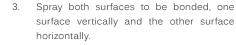
DIRECTIONS FOR USE

- This product is designed to be applied to two surfaces to be bonded together. For best results, the temperature of the adhesive and the surfaces being bonded should be between 60 °F - 80 °F (16 °C - 27 °C).
- Use with adequate ventilation. When possible we recommend shaking the canister well before using.
- Attach and secure hose tightly onto the spray gun with required tip. Attach the other end of the hose onto the canister. Make sure the hose-valve connections are securely tight. Open the valve on the canister slowly and fully, check for leaks during this process. Unlock the trigger on the spray gun to start spraying.
- Prior to use, check compatibility by spraying a small test patch of the adhesive on the substrate. This product may degrade some substrates.

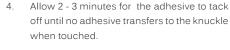
1.

- Make sure that surfaces are clean, dry and free from dirt, dust, oil, loose paint, wax or grease, etc.
- 2 Spray about 10-20 cm (4" - 8") away at a 90° angle to the surface, applying a uniform, even coat of adhesive to obtain 80% to 100% coverage of the surface. If necessary, spray another coat of adhesive in areas that appear to need more adhesive.










5 Adhere surfaces and press together with adequate pressure. A roller is recommended to apply a uniform pressure to achieve maximum strength. Allow 24 hours for the adhesive to fully cure.

6. If the spray tip clogs, unscrew the spray tip from the gun and clean with solvent such as lacquer thinner or acetone. Do not use a pin on the spray tip.

COVERAGE







CORRECT APPLICATION = 20 dry gms/sqm











TENSOR A BRAND OF QUIN GLOBAL UK LTD. Unit 1 Ruthvenfiled Avenue, Inveralmond Industrial Estate Perth, PH1 3WB | +44(0)1738 494 919 sales.uk@quinglobal.com | www.quinglobal.com



COVERAGE TOO LIGHT